

WINFIELD CITY

SCHOOL SYSTEM SNAPSHOT: 2020 EDITION* P.O. Box 70 | Winfield, AL 35594 | (205) 487-4255

Superintendent

Chris Cook

Board Members

James A. Garner, Tommy Bowen, Chris Carothers, Dana Peoples, Brenda Joe Taylor

By the Numbers

Schools ¹	3
Students/ADM ²	1,231
Free & Reduced Lunch	46%
Community Eligibility Program	33%
Number of Route Buses ³	9
State-Funded Buses ⁴	56 %
Students Bused	464
Full-Time Employees	152
Teachers	85
Principals/ Assistant Principals	3
Counselors	3
Librarians	3
Other Certified Employees	2
Support Personnel	56
	Students/ADM ² Free & Reduced Lunch Community Eligibility Program Number of Route Buses ³ State-Funded Buses ⁴ Students Bused Full-Time Employees Teachers Principals/ Assistant Principals Counselors Librarians Other Certified Employees



\$869,269

Cost of One Month's Operation 5

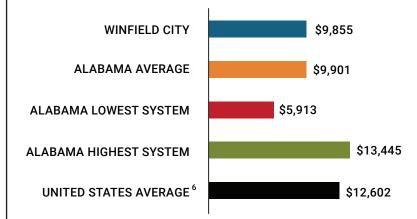


5.36

Number of Months Reserve Balance

Compare Your School System

Total Per-Pupil Expenditures (PPE)



Winfield City

Per Pupil Expenditures

Federal PPE Rank ______ 110
State PPE Rank _____ 51
Local PPE Rank _____ 44



Per Pupil Expenditures among 137 systems

OVERALL SYSTEM RANK 61

¹ Schools with enrollment, including Alternative and Career Technical Education

² Average Daily Membership

 $^{^{\}rm 3}$ Data collected in FY16 and used for FY18 funding

 $^{^{\}rm 4}$ Percent of school system bus fleet renewal eligible for state funding

 $^{^{\}rm 5}$ Calculation excludes Transportation Fleet Renewal and Public School Fund Capital Outlay

 $^{^{\}rm 6}$ 2017-2018 NEA Rankings of the States

School System Revenue

How was your school system funded?1

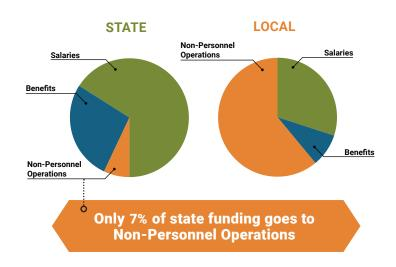


School System Spending

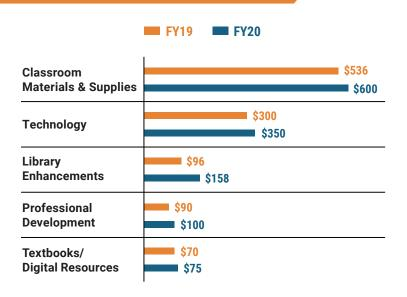
How did your school system spend state & local dollars?

	STATE SPENDING ^{2,3}	LOCAL SPENDING ²
Salaries	\$5,403,090	\$902,117
Benefits	\$2,176,383	\$271,291
Non-Personnel Operations	\$611,730	\$1,871,171
TOTAL	\$8,191,202	\$3,044,579

Revenues and expenditures may contain nominal variances



Instructional Support



Educational Advancement & Technology Fund



⁴These one-time supplemental funds may be used for repairs and deferred maintenance, classroom instructional supplies, insurance for facilities, transportation, technology and school safety measures.

System Debt

TOTAL DEBT⁵ **DEBT PER STUDENT** \$3,942,037 \$3,202

⁵The debt totals in system audit reports may differ due to audit adjustments



Sally Smith, J.D. **Executive Director**

Lissa Tucker, J.D. Director of Government Relations 43 South Jackson Street Montgomery, Alabama 36104

1-800-562-0601 | AlabamaSchoolBoards.org



² Does not include debt service or capital outlay

³ Includes 10-mill match